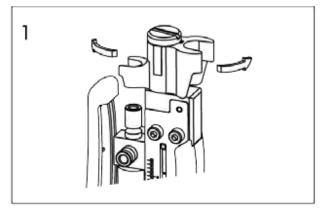
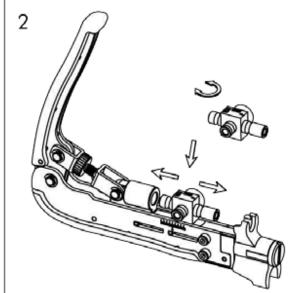
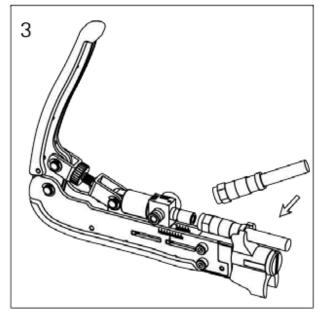
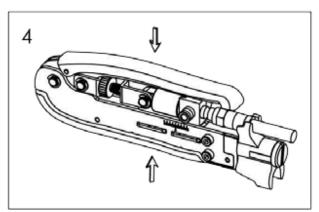


Compression Tools CT-200, CTF-200, CTF-230, CTF-300, CTF-200CG **Manual/Instructions**









Instructions:

- 1. Choose the correct head by rotating
- 2. Open the handle
- 3. *Extract the plunger and select the side compatible with your connector and re-insert the plunger into the holder
- 4. With the connector pushed properly onto the cable, place the connector into the crimp, dial setting** and squeeze the handles together

*For models CT-200 and CTF-230 only

**Dial setting is for model CT-200 only